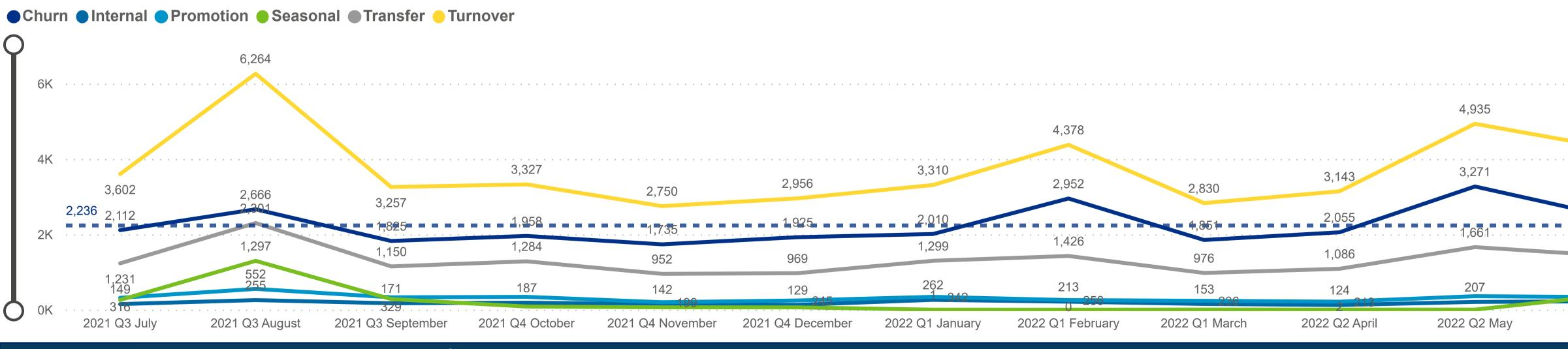
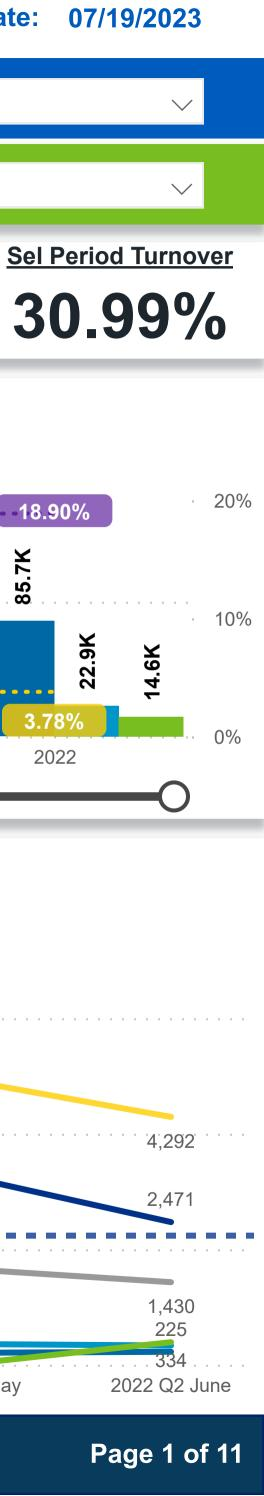
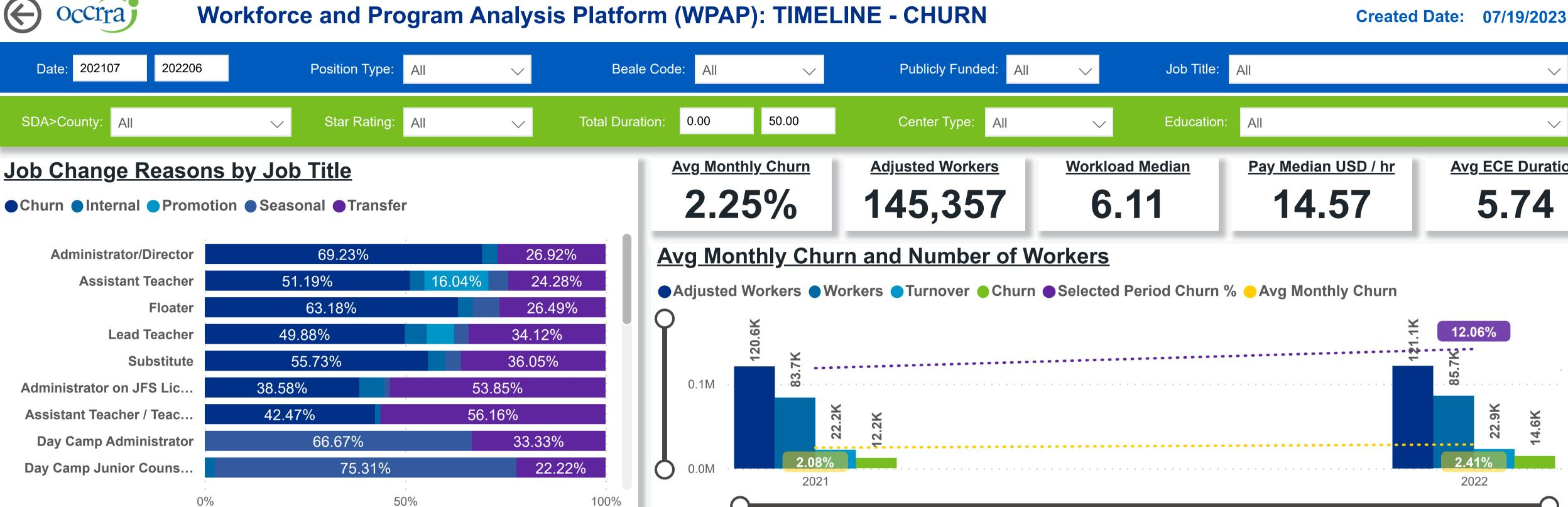


Categorization by Time Series

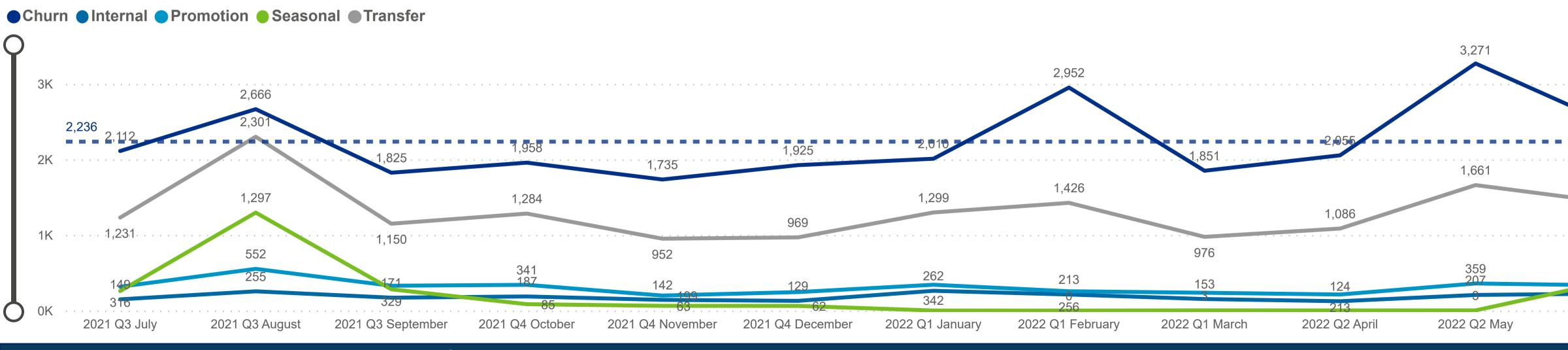


Powered by NEW SYSTEMS > ETHIC NSE Collective Analytics

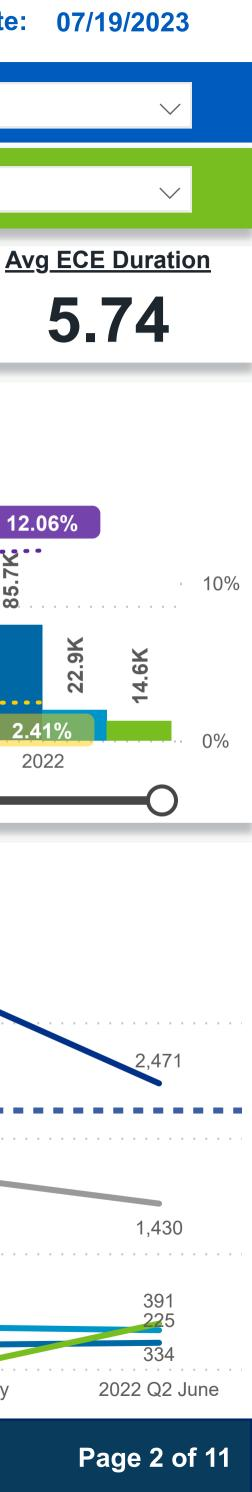




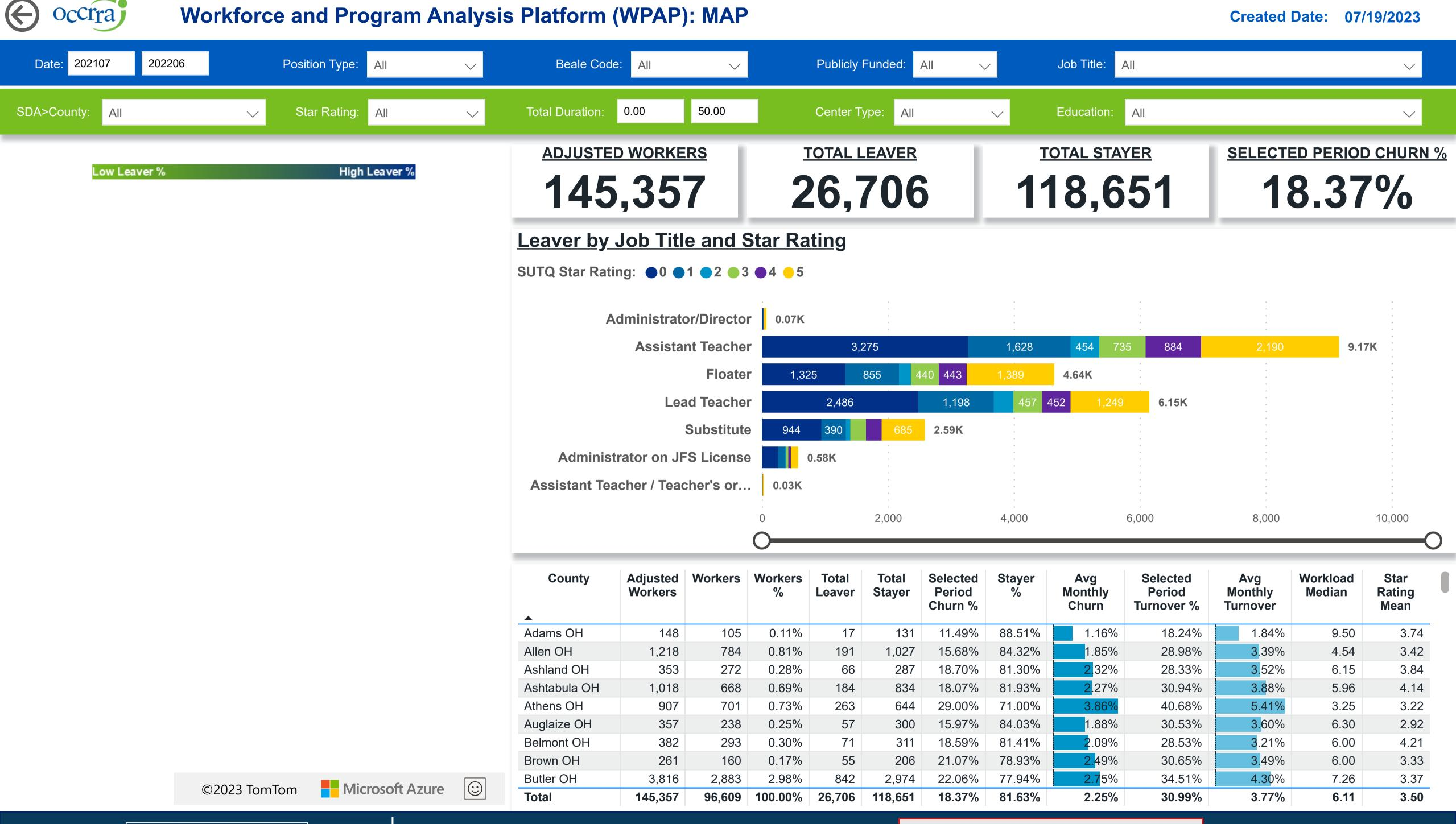
Categorization by Time Series



Powered by NEW SYSTEMS ETHIC NSE Collective Analytics



Workforce and Program Analysis Platform (WPAP): MAP



Powered by NEW SYSTEMS ETHIC NSE Collective Analytics

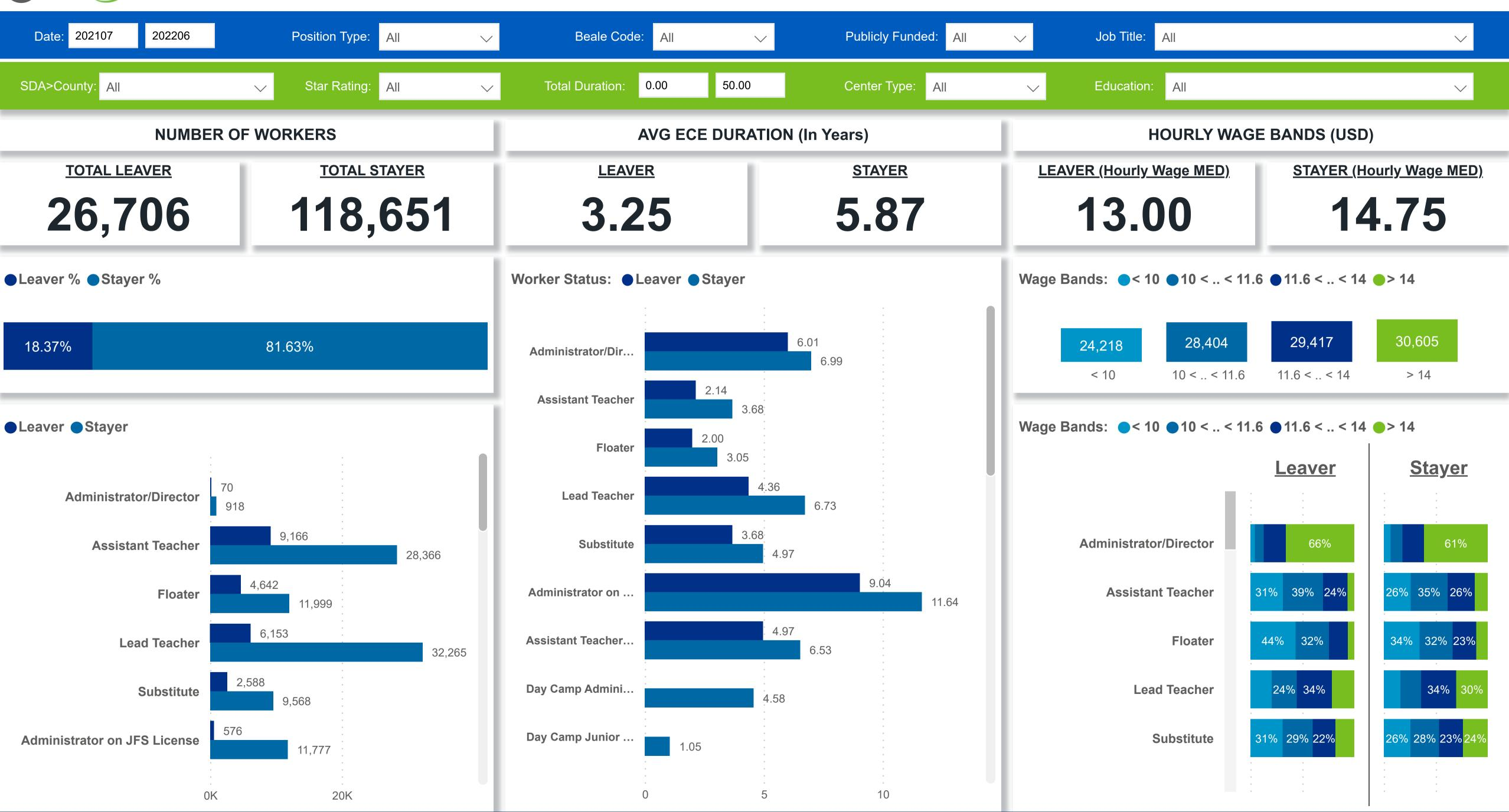
7	26,706	118,651	18.37
ERS	TOTAL LEAVER	TOTAL STAYER	SELECTED PERIOD
50.00	Center Type: All	Contraction: All	
\checkmark	Publicly Funded: All	Job Title: All	

I	Workers	Workers %	Total Leaver	Total Stayer	Selected Period Churn %	Stayer %	Avg Monthly Churn	Selected Period Turnover %	Avg Monthly Turnover	Workload Median	
3	105	0.11%	17	131	11.49%	88.51%	1.16%	18.24%	1.84%	9.50	
3	784	0.81%	191	1,027	15.68%	84.32%	1.85%	28.98%	3 .39%	4.54	
3	272	0.28%	66	287	18.70%	81.30%	2 .32%	28.33%	3.52%	6.15	
3	668	0.69%	184	834	18.07%	81.93%	<mark>2</mark> .27%	30.94%	3.8 <mark>8%</mark>	5.96	
	701	0.73%	263	644	29.00%	71.00%	3.86%	40.68%	5.41%	3.25	
•	238	0.25%	57	300	15.97%	84.03%	1.88%	30.53%	3. 60%	6.30	
2	293	0.30%	71	311	18.59%	81.41%	2 .09%	28.53%	3 .21%	6.00	
	160	0.17%	55	206	21.07%	78.93%	<mark>2.</mark> 49%	30.65%	<mark>3.</mark> 49%	6.00	
5	2,883	2.98%	842	2,974	22.06%	77.94%	<mark>2.7</mark> 5%	34.51%	4.30%	7.26	
,	96,609	100.00%	26,706	118,651	18.37%	81.63%	2.25%	30.99%	3.77%	6.11	

Workforce and Program Analysis Platform (WPAP): JOBS & EMPLOYEES - NOMINAL

 $\left(\leftarrow \right)$

occrra



Powered by NEW SYSTEMS > ETHIC NSE Collective Analytics

Created Date: 07/19/2023

DATA & REVIEW DRAFT 06/30/2023



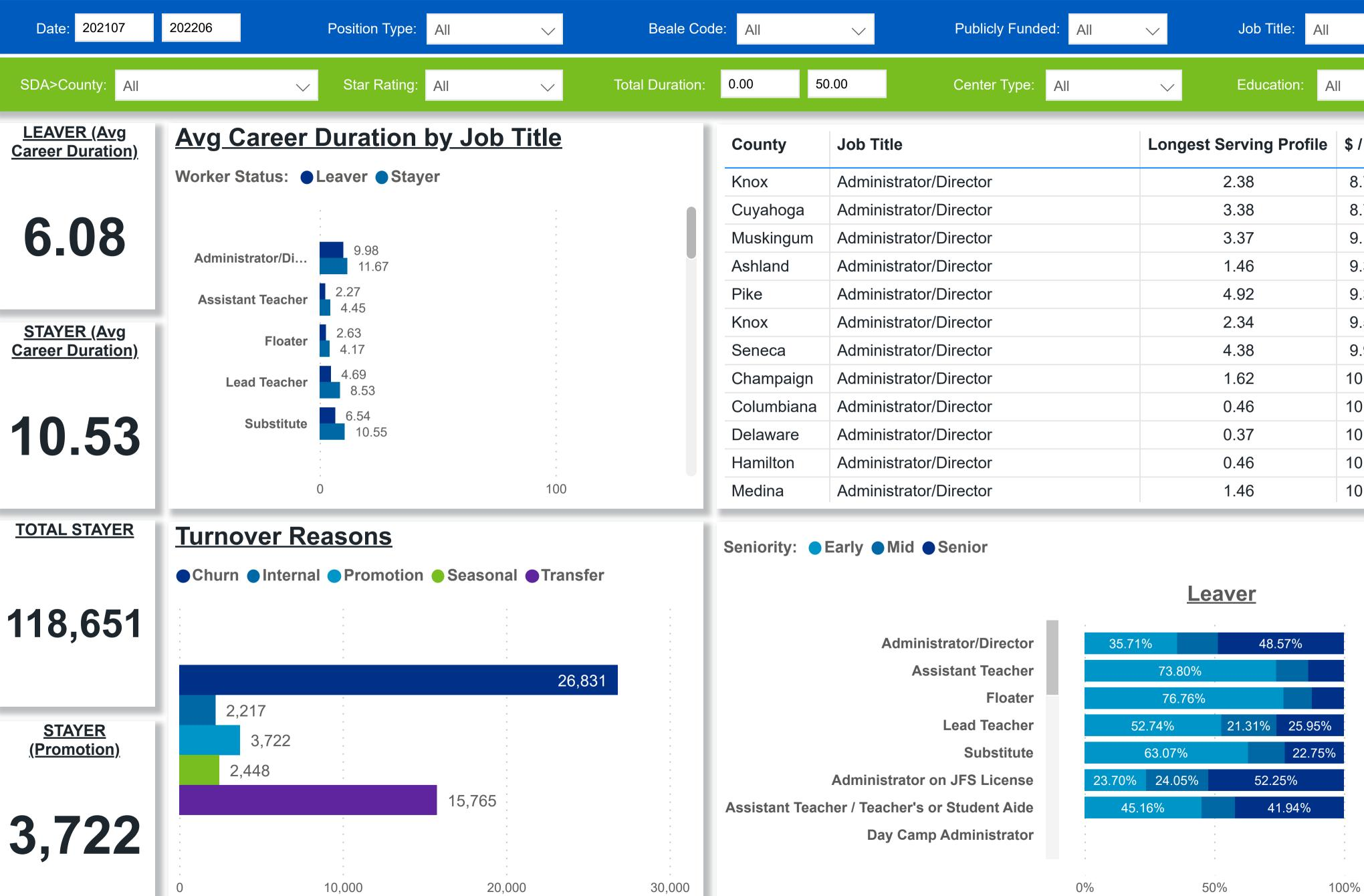
Workforce and Program Analysis Platform (WPAP): JOBS & EMPLOYEES - PERCENT



Powered by NEW SYSTEMS > ETHIC NSE Collective Analytics

 (\rightarrow)

occrra



Powered by NEW SYSTEMS > ETHIC NSE Collective Analytics

Workforce and Program Analysis Platform (WPAP): CAREER PROGRESSION & SENIORITY - NOMINAL Created Date: 07/19/2023


\sim	Publicly Funded:	All 🗸	Job Title:	All
50.00	Center Type: All	\sim	Education:	All

		Longoot Coming Drofile	¢ / ha	O omionity		01
	Job Title	Longest Serving Profile	\$ / hr	Seniority	Workload	Star
	Administrator/Director	2.38	8.70	Early	5.17	
ga	Administrator/Director	3.38	8.75	Early	3.64	
Jum	Administrator/Director	3.37	9.14	Early	11.00	
	Administrator/Director	1.46	9.30	Early	8.67	
	Administrator/Director	4.92	9.30	Early	5.29	
	Administrator/Director	2.34	9.50	Early	51.00	
	Administrator/Director	4.38	9.99	Early	15.38	5
aign	Administrator/Director	1.62	10.00	Early	18.00	
ana	Administrator/Director	0.46	10.00	Early	8.33	5
e	Administrator/Director	0.37	10.00	Early	7.60	
ſ	Administrator/Director	0.46	10.00	Early	17.25	
	Administrator/Director	1.46	10.00	Early	20.78	

<u>Stayer</u>

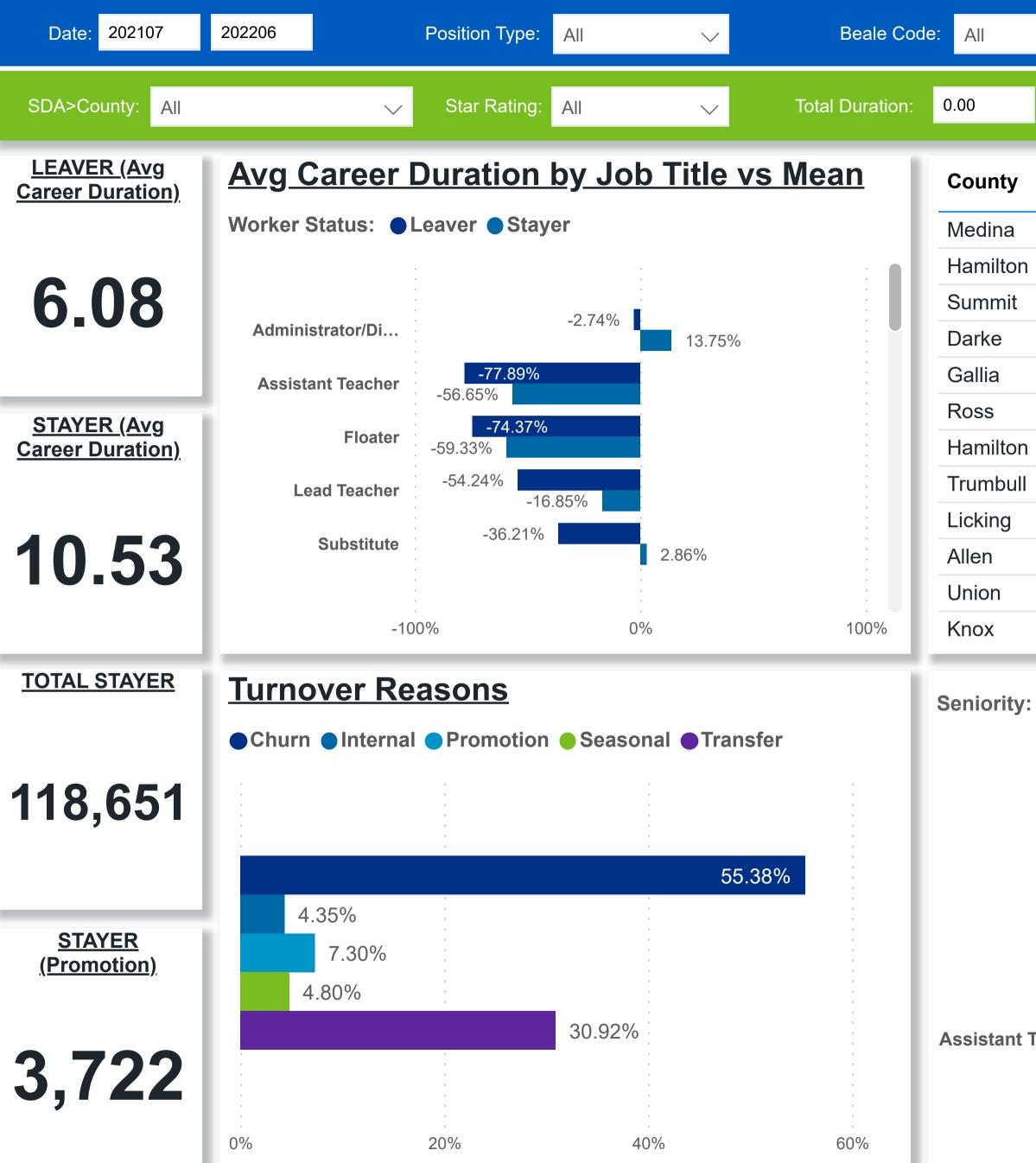
	34.61%		20.499	%	44	4.
	56.0	66%	/ 0			
	63	8.60	%			
	33.94%		23.68	%	4	2
	50.47	7%				
	25.919	%		6	4.26%	6
	29.29%	2	1.07%		49.	6
	51.22	2%		23.	41%	
0%			50	%		





 (\leftarrow)

occrra



Powered by NEW SYSTEMS ETHIC NSE Collective Analytics

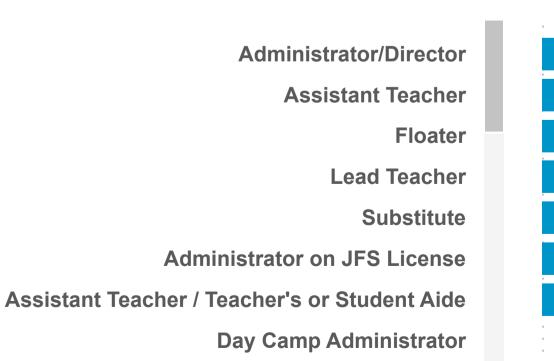
Workforce and Program Analysis Platform (WPAP): CAREER PROGRESSION & SENIORITY - PERCENT Created Date: 07/19/2023

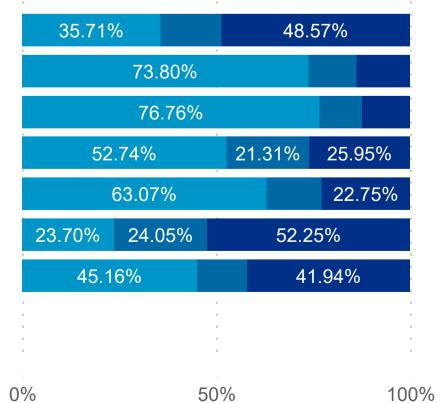
\sim	Publicly Funded:	All 🗸	Job Title:	All
50.00	Center Type: Al		Education:	All

Job Title	Longest Serving Profile	\$ / hr	Seniority	Workload	Star
Administrator/Director	0.00	13.82	Early	10.74	ļ
Administrator/Director	0.00	21.39	Early	11.40	
Administrator/Director	0.00	16.00	Mid	90.00	4
Administrator/Director	0.00	40.00	Mid	9.82	
Administrator/Director	0.00	29.00	Senior	4.50	
Assistant Teacher	0.00	8.50	Early	3.54	
Assistant Teacher	0.00	8.93	Early	4.92	
Assistant Teacher	0.00	9.30	Early	9.20	
Assistant Teacher	0.00	10.10	Early	5.27	
Assistant Teacher	0.00	11.70	Early	5.26	
Assistant Teacher	0.00	12.36	Early	5.13	
Assistant Teacher	0.00	12.71	Early	2.00	

Seniority:

Early
Mid
Senior






Leaver

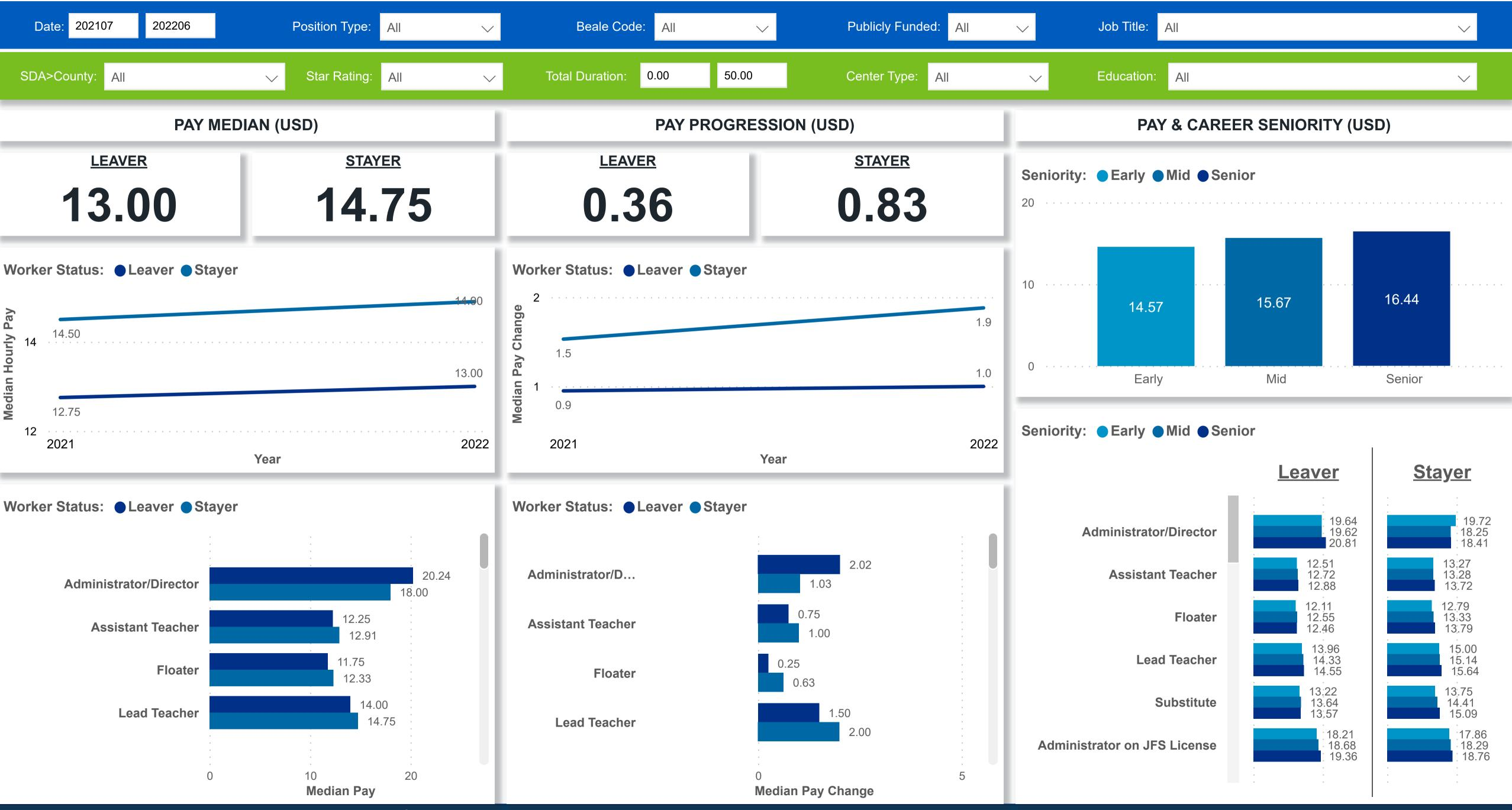
<u>Stayer</u>

	34.61%		20.499	%		44.
	56.	66%	, D			
	63	3.60	%			
	33.94%		23.68	%		42
	50.4	7%				
	25.91	%			64.2	26%
	29.29%	21	1.07%		Ĺ	19.6
	51.2	2%		2	3.41 [°]	%
0%			50	%		





Workforce and Program Analysis Platform (WPAP): COMPENSATION - NOMINAL



Powered by NEW SYSTEMS > ETHIC NSE Collective Analytics

Created Date: 07/19/2023

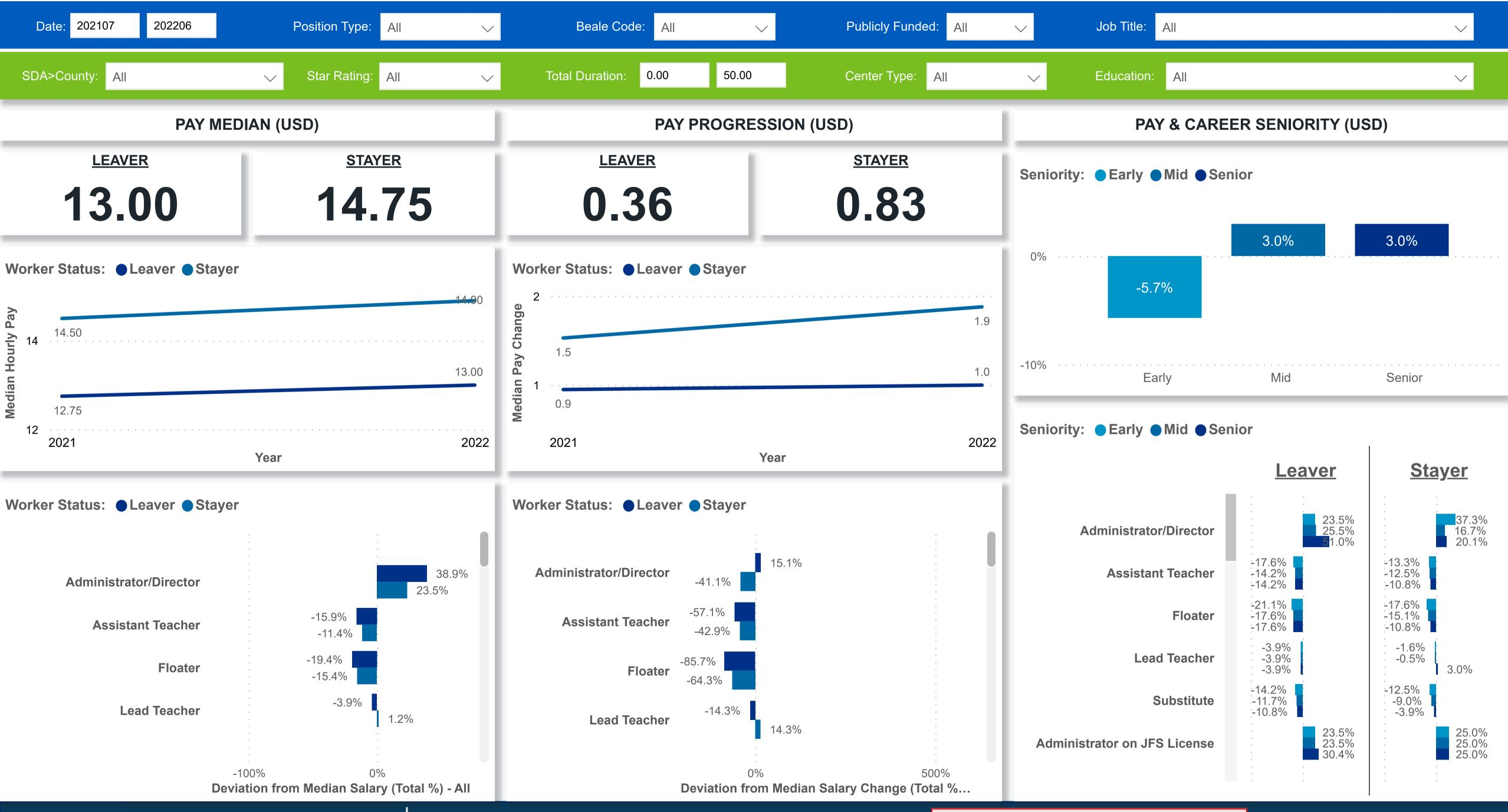


\sim	
\checkmark	
\checkmark	

Workforce and Program Analysis Platform (WPAP): COMPENSATION - PERCENT

 $(\leftarrow$

occrra



Powered by NEW SYSTEMS > ETHIC NSE Collective Analytics

Created Date: 07/19/2023

DATA & REVIEW DRAFT 06/30/2023

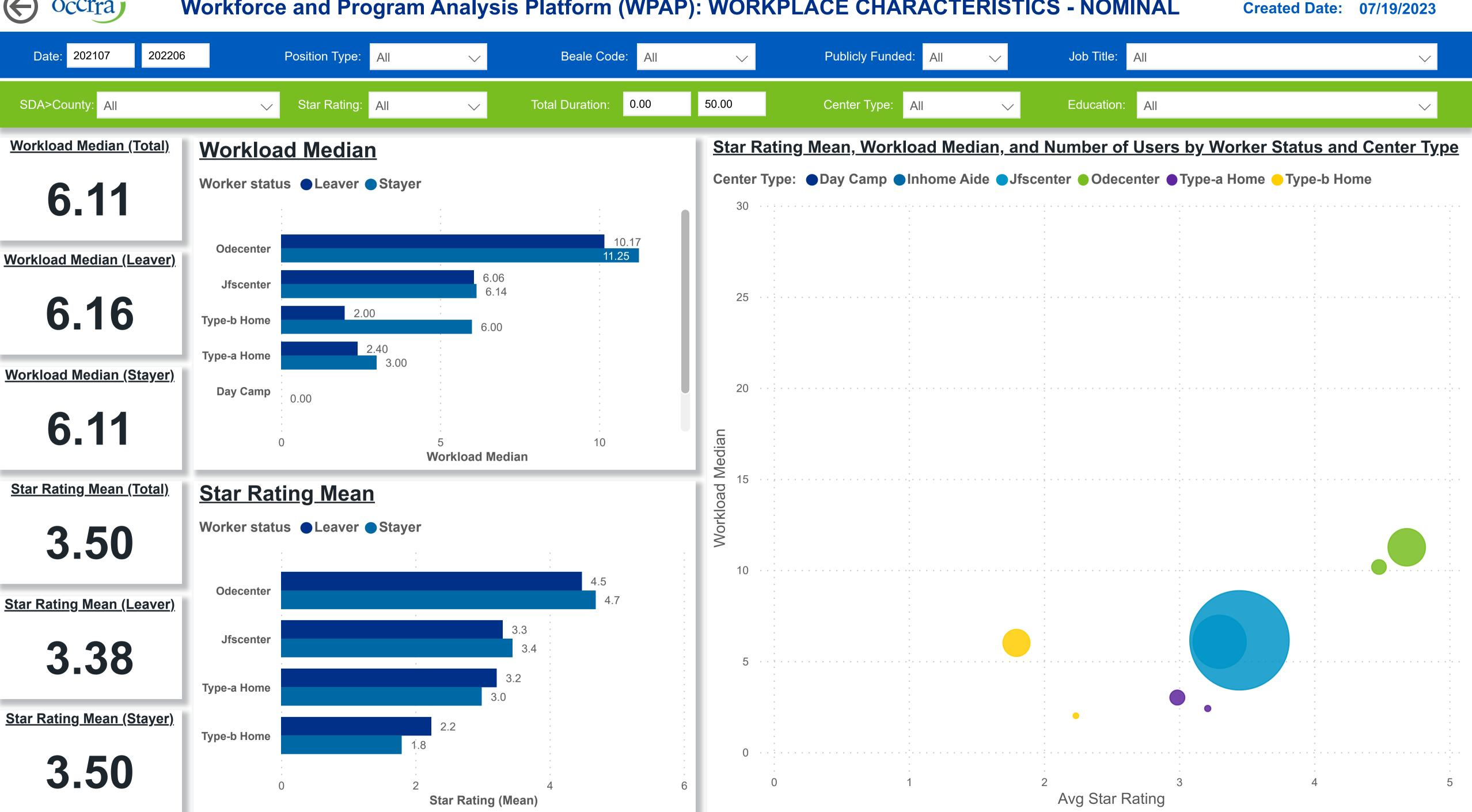


\sim	
\sim	
\checkmark	





Workforce and Program Analysis Platform (WPAP): WORKPLACE CHARACTERISTICS - NOMINAL



Powered by NEW SYSTEMS > ETHIC NSE Collective Analytics

DATA & REVIEW DRAFT 06/30/2023

Workforce and Program Analysis Platform (WPAP): WORKPLACE CHARACTERISTICS - PERCENT



Powered by NEW SYSTEMS > ETHIC NSE Collective Analytics

DATA & REVIEW DRAFT 06/30/2023